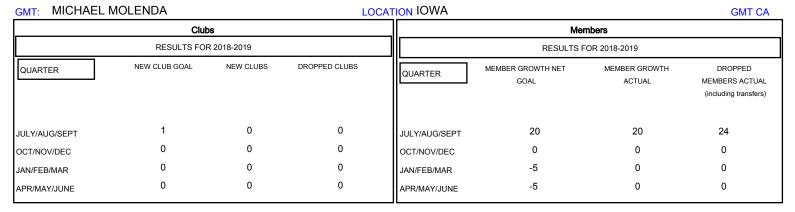
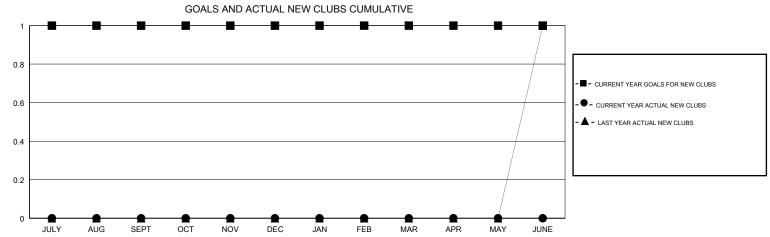


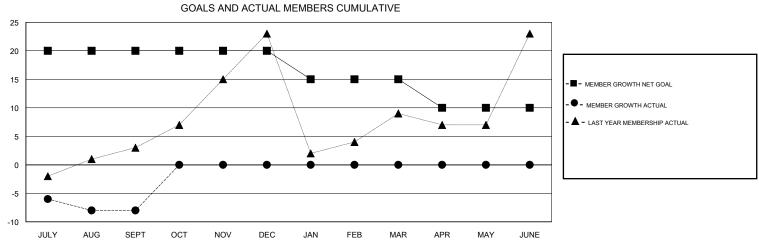
MONTHLY MEMBERSHIP PROGRESS REPORT

District 9 NE

Results as of: 09/30/2018







DROPPED CLUBS: 0		8 CLUBS OF 46 ADDED 1 OR MORE NEW MEMBERS	GENDER DISTRIBUTION MALE 1,084 (79.36%) FEMALE 282 (20.64%)	
DROPPED MEMBERS			Women Percentage Fiscal Year Goal: 25%	
DECEASED	3	CLICK HERE FOR CUMULATIVE MEMBERSHIP DATA	TOTAL FAMILY UNIT MEMBERS	153
CLUB CANCELLED	0			78
OTHER	20		FAMILY MEMBERS PAYING HALF DUES	
TOTAL	23			